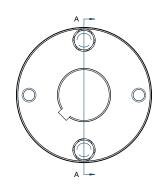
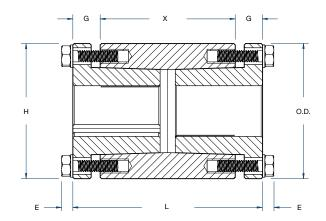
Clamping Couplings

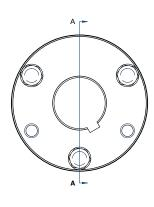
BLACKSTAR®

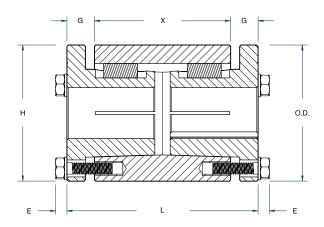
BUSHED COUPLINGS





Type CSH





Type CSP and CSQ

Part Number	Bushing		Dimensions (in)						Max.	Weight
	Size	Bore Range (in)	O.D.	L	н	G	х	E	Torque	(lbs)
CSH	Н	3/8 — 1-1/2	2-1/2	2-7/8	2-1/2	7/16	2	3/16	1700	1.6
CSP	P1	1/2 — 1-3/4	3	4-1/4	3	5/8	3	1/4	5660	3.4
CSQ	Q1	3/4 — 2 11/16	4-3/8	5-1/2	4-1/8	3/4	4	9/32	14600	9.6